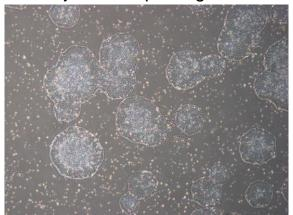
[CiRA-j-1281] Morphology of iPSC colonies

CiRA-j-1281-A: passage-3



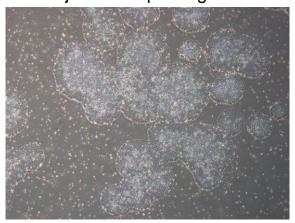
CiRA-j-1281-B: passage-3



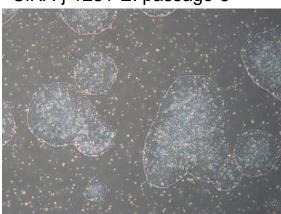
CiRA-j-1281-C: passage-3



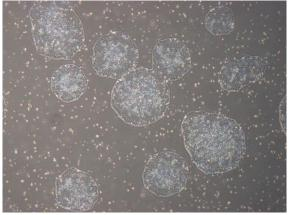
CiRA-j-1281-D: passage-3



CiRA-j-1281-E: passage-3



CiRA-j-1281-F: passage-3



(All images were captured at 4x magnification)



This project was supported by AMED, Japan Agency for Medical Research as a research program of "Fundamental research of promote establishment of disease-specific iPS cells".